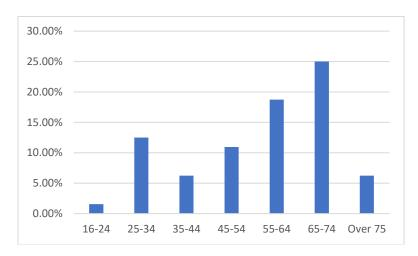
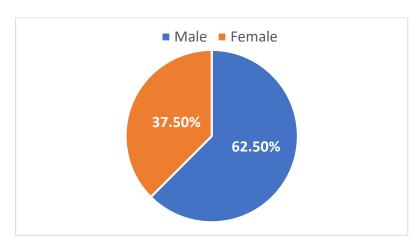
# **DEMOGRAPHIC PROFILE SURVEY – INITIAL OUTCOMES**

1. The results and basic data from the survey is as follows:

#### a. Age:



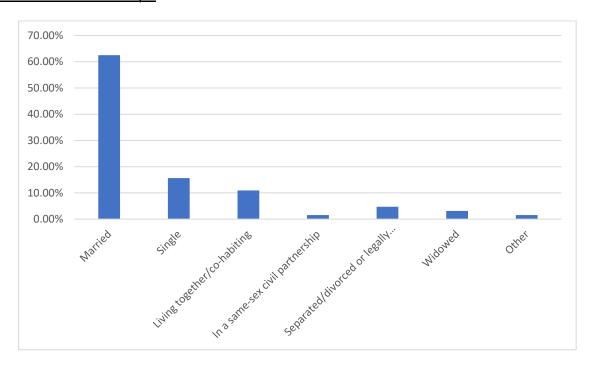
## b. Male / Female



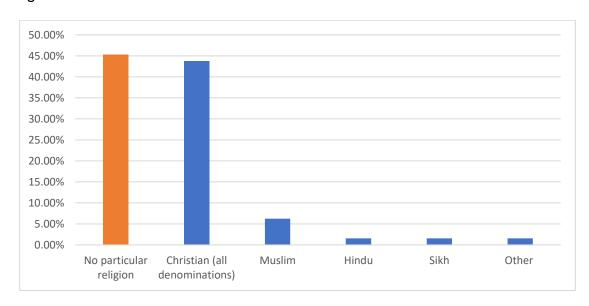
## c. Ethnicity

Identified themselves as:	Percentage
White - British	78.13%
White - Irish	1.56%
White - Any other background	3.13%
Asian/Asian British - Pakistani	1.56%
Asian/Asian British - Bangladeshi	4.69%
Asian/Asian British - Chinese	1.56%
Asian/Asian British - Indian	3.13%
Black/African/Caribbean/Black British - African	1.56%
Mixed/multiple ethnic groups - White and black Caribbean	1.56%
Prefer not to say	3.13%

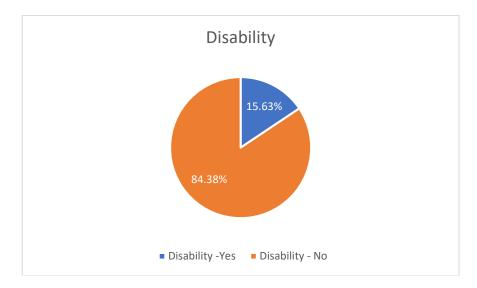
# d. Personal Partnerships



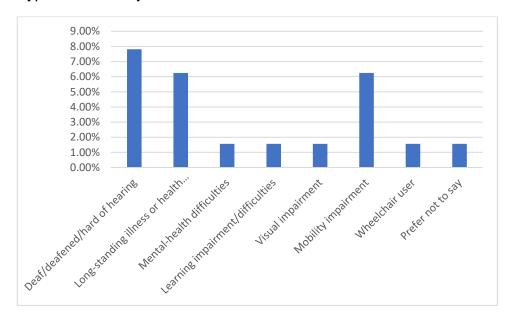
# e. Religion



# f. Disability



## Types of disability



### g. Sexual Orientation

